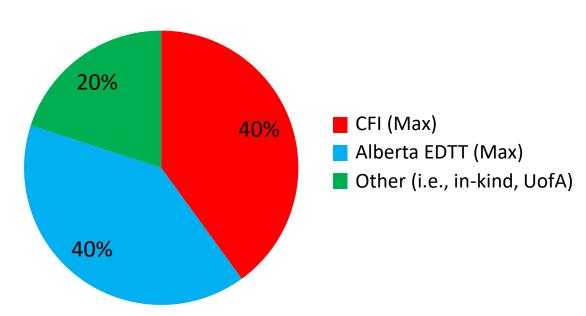
CFI JELF Budget development

CFI award structure

 CFI: covers up to 40% of total project cost

Alberta Economic
 Development, Trade & Tourism
 (EDTT): Small Equipment Grant
 (SEG) will match the JELF
 award





Budget development

- Information in the proposal flows logically from the budget
- Quotes should be obtained for each equipment item
- A new Excel spreadsheet will be used to develop the budget - once developed, the info will be used to complete the Cost of Individual Items table (Finance module) on CAMS
- Theme-related equipment will be grouped together in the budget as suites/systems

Quotes

- Quotes from RTA can be used (if you are confident that prices have not changed significantly)
- Quotes should be in 'CFI' format RSO will check quotes
- All discounts should be indicated clearly
- The CFI has a <u>quote template</u> that can be sent to vendors unfamiliar with CFI in-kind

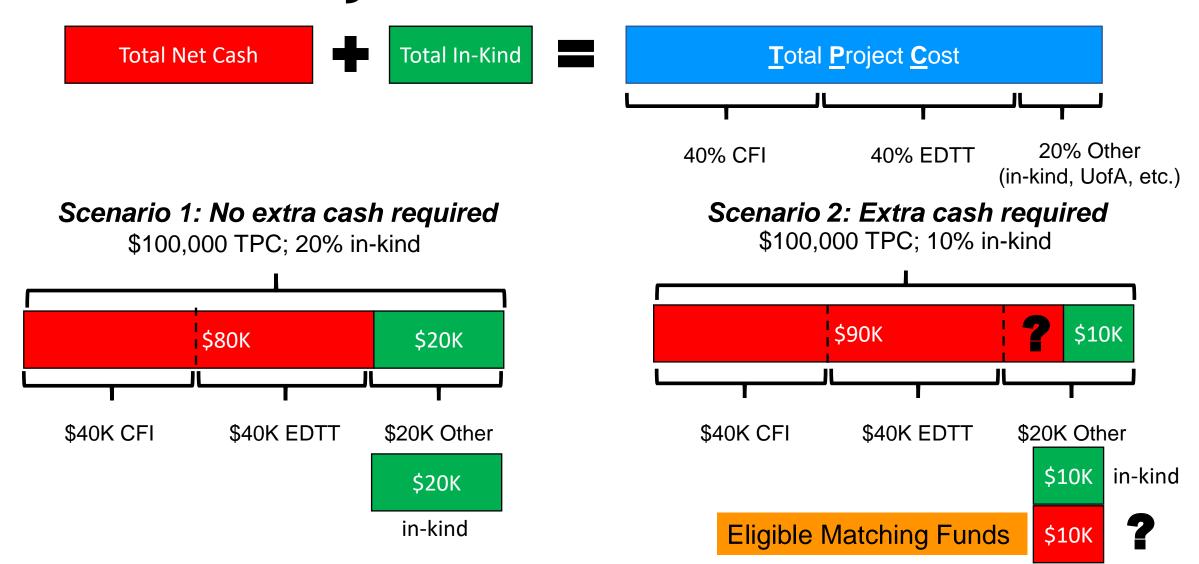
Discounts

Vendors are not obligated to offer CFI discount/in-kind

 You may request CFI in-kind on a quote, but you may not ask for a specific amount or percentage

- CFI in-kind is over and above all other discounts:
 - Educational/academic discount
 - Other discounts (normal, regional, volume, etc.)

Total Project Cost & Sources of Revenue



Matching funds

 If vendor in-kind cannot cover the 20% match completely, another source(s) of funds will be needed

Eligible sources

- Institutional funds
- Departments and agencies of the federal government
- Departments and agencies of provincial, territorial, and municipal governments
- Firms and corporations
- Donations from individuals and non-profit organizations

Non-eligible sources

- Tri-Agency (NSERC, SSHRC, CIHR) awards
- Tri-Agency program awards (Networks of Centres of Excellence, Canada Research Chairs, CFREF, etc.)
- Industry awards that are already matched to a Tri-Agency award (e.g. industry match to an NSERC CRD)

CFI Budget spreadsheet

- RSO will provide JELF applicants with a template budget spreadsheet
- The spreadsheet captures all the information needed to build the budget, including costs, discounts, and exchange rate

- Information in the budget is taken from quotes
- Sample spreadsheet is shown on the next slide

CFI PL:	12345 Dr. Project Leader	Grou	ps of related of	equipme	ent items											
CFI Line Item #	Description	# of items	STATUS (Indicate Quote, RFP or Already Purchased)	Date to be acquired (YYYY)	Currency (USD, CDN, EUR)	Exchange rate (If CDN use 1)	List Price	Educ Disc	Educ Price	CFI In-Kind Contribution	In-kind contributor (Vendor)	CFI Price (Net Cash)	Shipping and Insurance	CFI Price + Shipping & Insurance + 5% GST	Cash (CDN\$)	In-kind (CDN\$)
1101111111				(1111)							(1011111)					
Category	/ 13 - Equipment															
1	Surgical suite															
1.1	Anesthesia system	1	Quote 1234567	2021	CDN	1.00	\$ 134,875.98		. ,	\$ 20,231.40	Vendor 1	\$ 101,156.98		·		\$ 20,231.40
1.2	Small animal imager	1	Quote ABC-123	2022	USD	1.50			\$ 389,875.76		Vendor 2	\$ 305,120.16		· ,		\$ 127,133.40
1.3	Surgical equipment	1	Quote 987654	2021	CDN	1.00	\$ 8,000.00	*	,		Vendor 3	\$ 8,000.00			\$ 8,484.00	
1	TOTAL /	3					\$ 566,653.98	\$ 47,389.84	\$ 519,264.14	\$ 104,987.00		\$ 414,277.14	\$ 2,949.76	\$ 438,088.25	\$ 599,074.86	\$ 147,364.80
2	Microscopes															
2.1	Stereomicroscope	1	Quote 123-ABC	2021	CDN	1.00	\$ 13,447.00	\$ 1,347.70	, , , , , , , ,		Vendor 4	\$ 9,403.90	\$ -	\$ 9,874.10		
2.2	Light microscope	1	Quote 111222333	2021	CDN	1.00	\$ 9,265.00	\$ -	\$ 9,265.00	. ,	Vendor 4	\$ 7,412.00	\$ -	\$ 7,782.60	,	\$ 1,853.00
2	TOTAL	2					\$ 22,712.00	\$ 1,347.70	\$ 21,364.30	\$ 4,548.40		\$ 16,815.90	\$ -	\$ 17,656.70	\$ 17,656.70	\$ 4,548.40
3	q-PCR system	1	Quote XYZ-999	2022	CDN	1.00	\$ 32,687.26	\$ -	\$ 32,687.26	\$ 6,537.45	Vendor 5	\$ 26,149.81	\$ 326.87	\$ 27,800.51	\$ 27,800.51	\$ 6,537.45
3	TOTAL	1					\$ 32,687.26	\$ -	\$ 32,687.26	\$ 6,537.45		\$ 26,149.81	\$ 326.87	\$ 27,800.51	\$ 27,800.51	\$ 6,537.45
Category	19 - Extended Warranties and Se	rvice Con	tracts													
4	Extended warranties															
4.1	Extended warranty for Ll#1.2 (4 yrs)	1	Quote ABC-123	2022	USD	1.50	\$ 111,263.56	\$ -	\$ 111,263.56	\$ 22,252.71	Vendor 2	\$ 89,010.85	\$ -	\$ 93,461.39	\$ 140,192.09	\$ 33,379.07
4.2	Extended warranty for Ll#3 (5 yrs)	1	Quote XYZ-999	2022	CDN	1.00	\$ 4,564.00	\$ -	\$ 4,564.00	\$ -	Vendor 5	\$ 4,564.00	\$ -	\$ 4,792.20	\$ 4,792.20	\$ -
4	TOTAL	2					\$ 115,827.56	\$ -	\$ 115,827.56	\$ 22,252.71		\$ 93,574.85	\$ -	\$ 98,253.59	\$ 144,984.29	\$ 33,379.07
Category	/ 20 - Construction or renovation co	osts (resea	rch related)													
Item No.	Description of Work		Room Number	Faculty space authorization received on		m²	Cost	Contingency	Total Cost	Estimate prepared by	Floorplan Compiled on			Prelimary Concept design completed?	TOTAL ELIGIBLE COST (CDN\$)	
5	Renovations														\$15,636.97	
SUBTOT	AL: Category 20		•	•		•	•			•	•				15,636.97	
													SUB TOT	ALS	\$ 805,153.32	\$ 191,829.72
												Т	OTAL PROJE	CT COST	\$996,983.0	
Cont	ibutions (Revenue)			% 0	ash	In-Kind	To	ıtal							, , ,	

Contributions (Revenue)	%	Cash	In-Kind	Total
CFI	38%	380,000		380,000
Province of Alberta (EDTT)	38%	380,000		380,000
UofA	5%	45,153		45,153
Vendor in-kind	19%		191,830	191,830
SUBTOTALS		805,153	191,830	996,983
TOTAL PROJECT REVENU	E			996,983.04

Note – in this example, CFI and EDTT requests cover <40% of total project costs.

Pl's own <u>eligible</u> funds and vendor discounts are also sources of matching funds

Purchasing timeline

- Things to consider when planning the acquisition date for the requested equipment:
 - EDTT submission/award one intake per year (October); announcement of results in spring the following year
 - Renovations timeline
 - Bidding/RFP process for items over \$75,000
 - Delivery/manufacture times (for custom-made infrastructure)
 - Sequential vs. parallel implementation

Contingency

- RSO uses the following exchange rates for CFI budgets:
 - CAD = 1.0
 - USD = 1.5
 - Other currencies: consult your CS
- GST: RSO will use 5% instead of the 1.65% that the UofA normally pays
- Shipping/insurance: some vendors include S/H costs, some don't

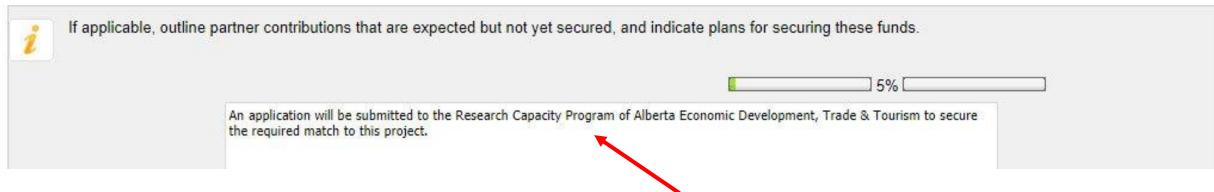
CAMS Finance module: Cost of individual items



^{*} Info for this table comes from the Summary tab on the Excel budget spreadsheet

CAMS Finance module: Partner contributions

dd partner 3 entry(ies) found		Only ED				
Partner name *	Partner type	Cash	In-kind	Total	Secured or expected	Delet
Alberta Economic Development Trade and Tourism	Provincial governments (departments or agencies)	\$380,000	\$0	\$380,000	Expected	×
University of Alberta	Institutions, trust funds or foundations	\$45,153	\$0	\$45,153	Secured	×
Various	Corporations/firms	\$0	\$191,830	\$191,830	Secured	×



RSO will complete this section

CAMS Finance module: Infrastructure utilization

	Percentage
Research/technology development and associated training	100
Education, excluding research / technology development training (not eligible for CFI support)	
Administration	
Clinical or other service function	
Other (specify)	
50 characters	
Total	100%
Give a breakdown of the eligible costs included in each of the above categories. If the infrastructure is used for non-CFI-eligible purposes, explain how the percentage of utilization was determined in each category and	I how the budget was pro-rated
The infrastructure will be used 100% for research and research training.	
The initiable details with be used 150 % for research draining.	
RSO will complete this section	on